

# Equity Impact Zone - New Jersey

Informational Call *April 29, 2024 12:00 - 1:00 PM ET* 



## Agenda

Welcome!

Overview of MHA

Overview of EIZ Project

New Jersey Community Assessment Findings

**Grant Application Process** 

Q & A

## Overview Of MHA

Overview Of EIZ Project

New Jersey Community Assessment Findings

**Grant Application Process** 



Mental Health America advances the mental health and well-being of all Americans through direct service, public education, research, advocacy, and public policy.

We drive progress with a public health perspective through community-based solutions and a national agenda.

## OUR COMMITMENTS

#### Lived Experience

Leads the way in all science and solutions.

#### Prevention


Preventative mental health saves lives, reduces distress and suffering, and saves taxpayer dollars.

#### Equity

Without exception, everyone deserves equitable access to the vital conditions for health, healing, and well-being.

### Innovation

In a time of disruption and crisis, we welcome new knowledge and innovation.



#### Overview of MHA

## Overview of EIZ Project

**New Jersey Community Assessment Findings** 

**Grant Application Process** 

### The Problem

Communities which are marginalized, impoverished, and disenfranchised are the experts on effective solutions to address their urgent needs. These community-driven solutions integrate culture, identity, and language to meet community members where they are and to close the mental and social health equity gaps they face due to longstanding systemic barriers. However, too often these community-developed and community-driven solutions are unfunded or under-funded and communities are left without the capacity to implement or sustain them.



What we need is catalytic investment.

### The Solution

MHA is providing the necessary resources of funding and technical assistance to uplift these community-driven solutions and break through funding and systemic barriers that impede progress.



## Investing in NJ communities can:


- Demonstrate evidence base for local solutions to mental health equity; and
- Catalyze regional investment for sustainable scaling to close the mental health equity gap.

## Our Approach

Through an RFP process, MHA will select local org(s) to support a community-based and community-led strategy for addressing a specific mental health equity issue.



These areas will be called Mental Health **Equity Impact Zones (EIZs)**.




## **EIZ Application Overview**

### **Funding Opportunity**

- Seeking grant applicants in Burlington County and the city of Trenton, New Jersey, who are addressing mental health and social equity gaps through new or existing projects or programs.
- The goal of the Equity Impact Zone New Jersey is to improve the well-being of communities.

#### **Amount Of Funding Available**

Funding will be multi-year and range from \$100,000-\$330,000 per year.





Overview of MHA

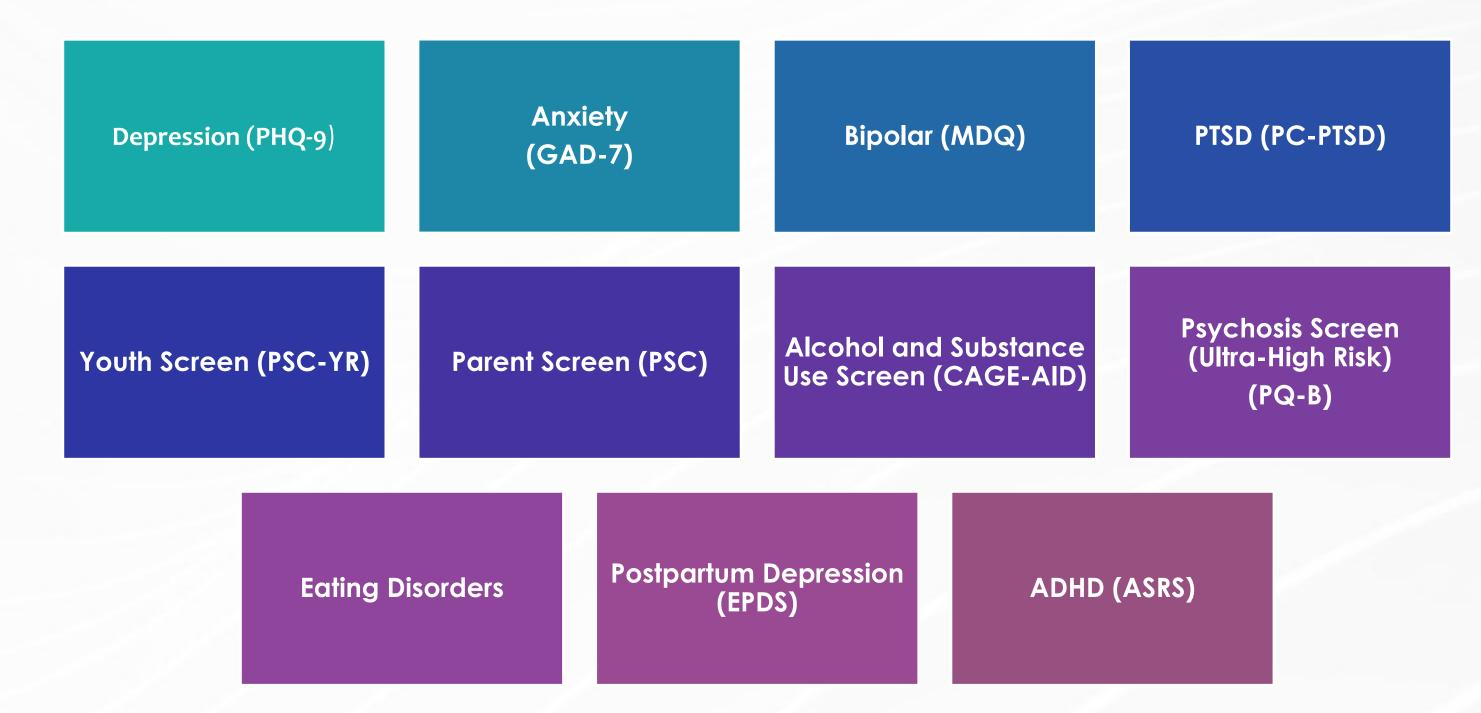
Overview of EIZ Project

## New Jersey Community Assessment Findings

**Grant Application Process** 

## MHA Screening (<u>www.mhascreening.org</u>):

Over 20 Million Completed Screens



MHA Screening reflects the experiences of a help-seeking population that accesses mental health screening through <a href="www.mhascreening.org">www.mhascreening.org</a>.
We do not reach the entire population; therefore our numbers are likely to underreport the actual experiences of the population.



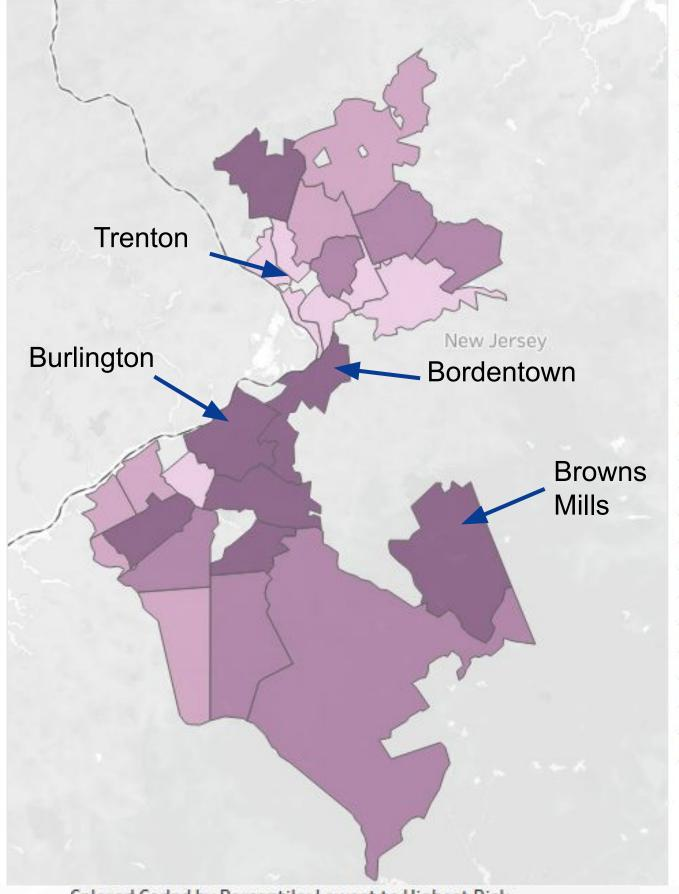
### Deep Dive into MHA Screening Data

Areas with high sample sizes and highest risk across all mental health conditions:

- Bordentown
- Burlington
- Mount Holly
- Browns Mills

Trenton has lower sample sizes, higher percentage scoring at risk

#### Larger Populations at MH Risk Map



#### Larger Populations at MH Risk Table

Zip Code (group)	City	# per 100K	Positive or Mode	Total Res ponses	Populati	Percent at Risk
08505	Bordentown	301	211	272	17,549	77.57%
08016	Burlington	264	363	475	34,433	76.42%
08060	Mount Holly	259	262	357	25,333	73.39%
08015	Browns Mills	254	194	249	19,060	77.91%
08057	Moorestown	239	200	260	20,892	76.92%
08048	Lumberton	233	119	149	12,752	79.87%
08534	Pennington	233	118	165	12,672	71.52%
08088	Vincentown	231	224	293	24,203	76.45%
08520	Hightstown	227	270	349	29,799	77.36%
08054	Mount Laur	221	393	519	44,473	75.72%
08550	Princeton J	219	180	234	20,546	76.92%
08055	Medford	213	243	328	28,519	74.09%
08619	Trenton	209	196	256	23,438	76.56%
08075	Riverside	208	251	334	30,186	75.15%
08077	Riverton	206	167	229	20,298	72.93%
08540	Princeton	205	400	542	48,700	73.80%
08052	Maple Shade	203	161	217	19,818	74.19%
08053	Marlton	202	378	521	46,775	72.55%
08648	Lawrence T	198	258	375	32,508	68.80%
08691	Robbinsville	184	123	170	16,730	72.35%
08610	Trenton	182	234	303	32,159	77.23%
08046	Willingboro	169	215	297	31,747	72.39%
08638	Trenton	154	148	184	23,960	80.43%
08690	Trenton	152	124	170	20,445	72.94%
08618	Trenton	140	220	308	39,148	71.43%
08611	Trenton	129	161	206	31,283	78.16%





#### Trauma, Financial Problems, Grief, are a Throughline

	Browns				
Main Concerns	Mills	<u>Burlington</u>	<b>Trenton</b>	Bordentown	NJ State
Financial problems	22.95%	21.65%	24.61%	16.46%	19.90%
Grief or loss of					
someone or					
something	26.56%	21.65%	19.91%	21.10%	17.83%
Loneliness or					
isolation	60.98%	59.53%	53.87%	56.12%	54.50%
Relationship					
problems (friends,					
family, or significant	10.000	4.0.004	1- 0-01		1
other)	42.30%	40.00%	45.67%	55.27%	44.21%

Trauma Survivors	Browns Mills	Burlington	Trenton	Bordentown	NJ State
Percentage					
Identifying as					
Trauma					
Survivors	36.10%	24.42%	27.45%	29.95%	22.87%

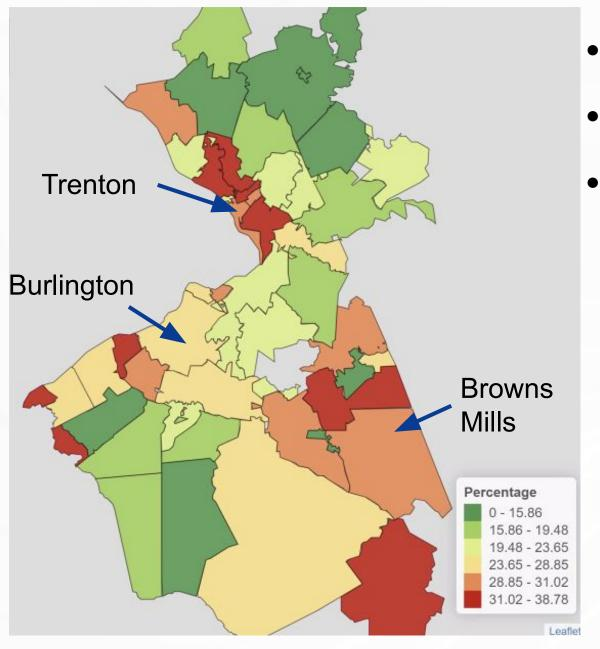
"Past Job Loss, Constant Worrying"

> "Past abuse as a child"

"Sole supporter for my child, her dad relapsed recently and doesn't seem to care."

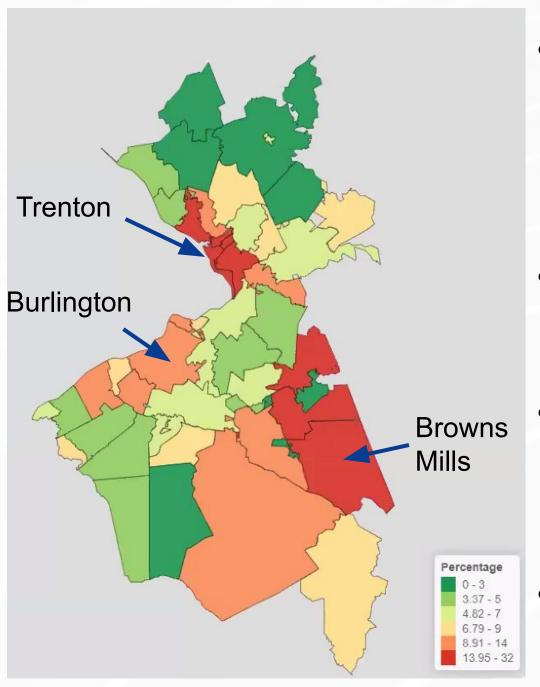


## High School Diploma Only



## NO High School Diploma/GED

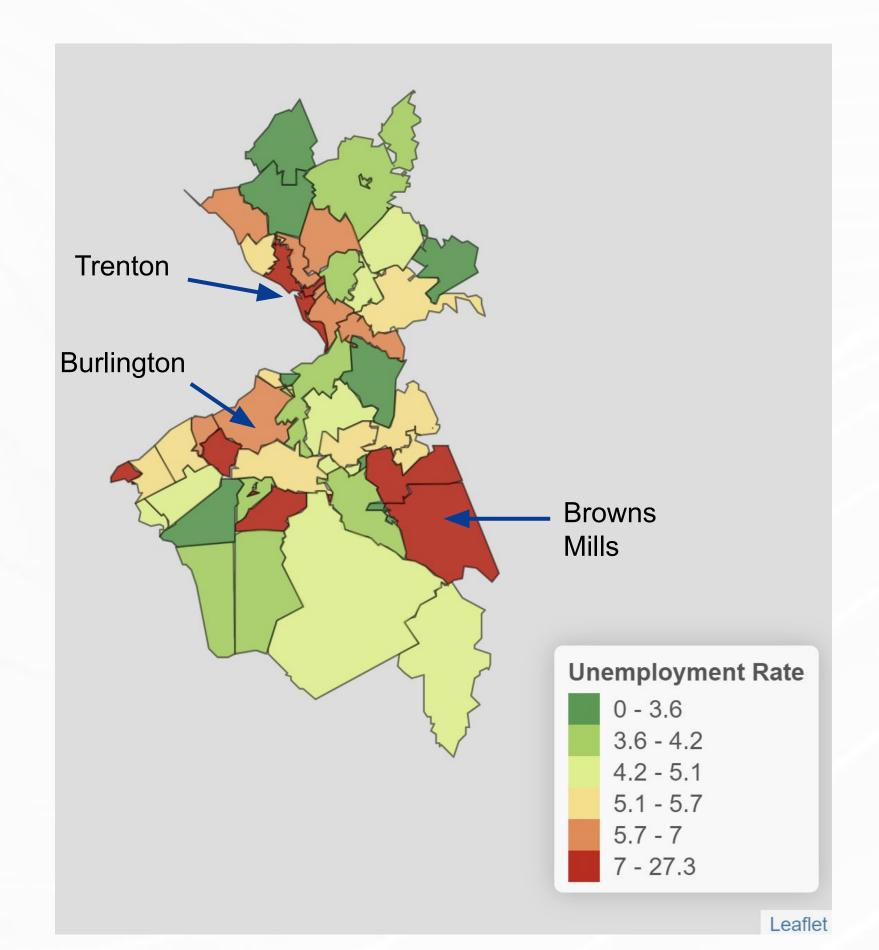
- Trenton 30-40% only have high school diploma
- Mt Holly 24% only high school diploma
- Even in Burlington 25% to 30% only have high school diploma



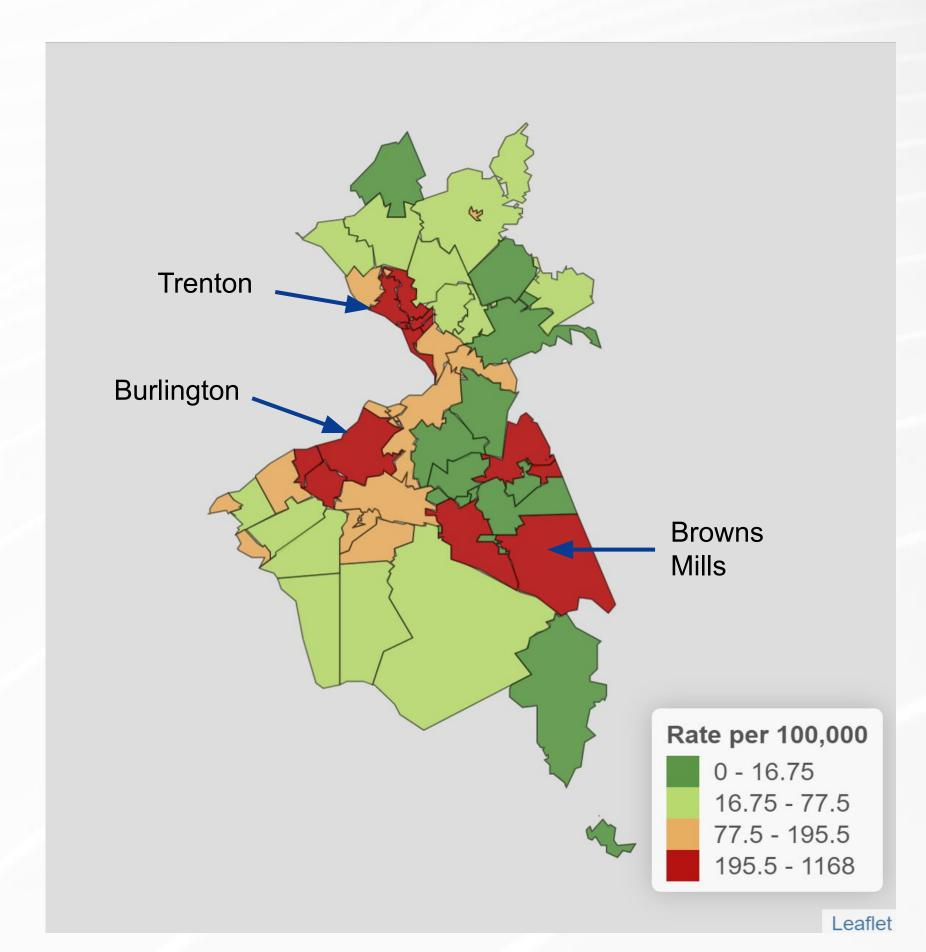
- Includes those with no high school diploma and those who achieved a GED
- Trenton 14 30% non-graduation rate
- Browns Mills area
   20 30%
   non-graduation
   rate
- Even in Burlington 9-12% non-graduation rate

**Mental Health America** 

## **Unemployment Rates**



## Incarceration Rates



#### 08016, USA Old Bridge (202) South (18) Brunswick Perkasie Township New Hope Princeton Sellersville Lahaska Monroe Township Pennington Telford Dogestown (413) West Windsor Cranbury Township Manalapan Township Hatfield Trenton East Windsor Free Warrington 476 Lansdale [130] Newtown Trenton Hamilton Freehold North Wales 95 Township Townshi (152) (202) Horsham Langhorne • (130) Levittown (73) Willow Grove Bordentown **Bordentown** Bensolem Plymouth Meeting Jackson (68) Township shohocken Burlington Browns Mills (206) w Mawr Lakehurst New Hanover Mt Holly Pemberton Manchester Lumberton Morestown Township Township chi a phia Mt Laurel Springfield Township Carn Cen Cherry Hill Brendan **(**73) 7000 T. Byrne Haddon eld State Forest Lacey Medford Townsh Voorhees Woodland ster----(206) (72) Legend: Facility Types Health Care Centers Buprenorphine Practitioners Substance Use Opioid Treatment Programs Mental Health Barr Tow Swedesboro

#### SAMHSA Treatment Locator

Fewer Services between Trenton and Camden



#### Global Findings – Understanding Risk Factors

### **Impact Topic Areas**

- o Individuals from communities with higher rates of routine or preventative health care were less likely to screen at risk for a mental health condition.
- Individuals from communities with higher rates of chronic health conditions like stroke, heart disease, COPD, and asthma had a higher chance of screening at risk for a mental health condition.
- Poor education outcomes, lower household income, and higher unemployment and incarceration rates were correlated with higher mental health risk.
- Communities reported experiencing trauma, violence, grief or loss, financial problems, and loneliness more often than average in the state of New Jersey.



Overview of MHA

Overview of EIZ Project

**New Jersey Community Assessment Findings** 

## Grant Application Process

## **Grant Application Process**

	Steps	Timeline	
1	Eligibility Assessment	April 22 - May 20 at 9 a.m. ET	
2	Concept Proposal Submission Period	April 22 - May 20 at 5 p.m. ET	
	Invitation to Submit Written Proposal	Early June	
3	Written Proposal Submission Period (Invite Only)	Mid June - July 19 at 5 p.m. ET	
	(IIIVILE OIIIY)	Application is a 3-step process designed to be as simple as possible while ensuring MHA clearly understands your proposal.	

## **Eligibility Assessment**

- To determine if your organization is eligible for this grant, you must first successfully complete the eligibility assessment.
- This tool will help you understand the grant application requirements and determine if your organization is eligible for this grant opportunity.



## Concept Proposal Application



If you are eligible to apply, you will receive an email providing you with access to the online portal to submit a concept proposal.

- The concept proposal application will require organizations to respond to 12 questions about their proposed program or project.
- The questions are broken down into two parts, with eight narrative responses and four yes/no response questions.
- Concept proposals will be accepted from April 22 until
   May 20, 2024; they will be reviewed by early June 2024.

### Format Guidelines

- Select any **one** of the following formats to submit your responses to narrative-based concept proposal questions.
- For <u>all formats</u>, you will need to respond to questions 9-12 directly in the grant portal before submitting.



#### **Written Response**

- Written responses should be limited to 200 words per question.
- You can create one comprehensive written response that addresses all eight narrative questions.



#### **Video Response**

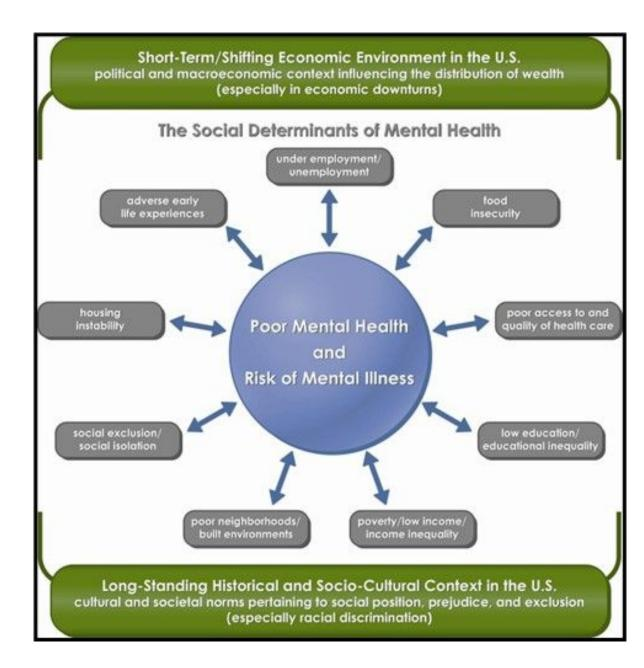
- Roughly 30-90 seconds in length per narrative question.
- Create one comprehensive video that addresses all eight narrative questions.
- Maximum file size of 1 GB when uploading. If your video is too large to upload, please email specialprojects@mhanational.org.



#### **Presentation Response**

 Presentation responses (e.g., deck, slideshow, PowerPoint) should be limited to 1-2 slides per narrative question.

## Key Considerations - Social Drivers of Mental Health



https://mhanational.org/issues/social-drivers-mental-health

- Tell us what social drivers of mental health your project or program will address.
- Include how these are tied to mental health and well-being.



11. <b>EQUITY:</b> How is your organization focused on the betterment of community mental health? Please check one or more of the <u>social</u> drivers of health that you seek to address:
Adequate and nutritious food Adverse childhood experiences Educational inequality Environmental pollution and climate change Maternal health Poverty Quality health care Social exclusion and discrimination Safe and secure housing Violence and community safety

## Key Considerations - New Jersey Community Assessment Findings

#### At the highest level, we know:

- Communities with higher mental health needs within these counties reported experiencing trauma, violence, grief or loss, financial problems, and loneliness more often than average in the state of New Jersey.
- Poor education outcomes, lower household income, and higher unemployment and incarceration rates were correlated with higher mental health risk.
- Individuals from communities with higher rates of routine or preventative health care were less likely to screen at risk for a mental health condition.
- Individuals from communities with higher rates of chronic health conditions like stroke, heart disease, COPD, and asthma had a higher chance of screening at risk for a mental health condition.

MHA Screening population demographics in Burlington County and Mercer county, where Trenton is located:

- Individuals who identified as LGBTQ+, Hispanic or Latino, or "more than one race" screened at risk for a mental health condition at higher rates than the general population in these two counties.
- Youth under age 18 also screened at risk for a mental health condition at higher rates than any other age group in Burlington and Mercer counties.
- 77% of screeners who identified as Black or African American or Hispanic or Latino reported household incomes less than \$80,000 a year, compared to 53% of white screeners in Burlington and Mercer counties.

**GRANT PROCESS AND TIMELINE GUIDELINES** 

2

https://bit.ly/EIZGrantInstructions (page 2)

- Use the New Jersey Community
   Assessment Findings in your proposal.
- Tell us how your proposed project or program will address an equity gap that was identified with the New Jersey Community Assessment Findings.

## Written Proposal (Invite Only)

- Select concept proposal applicants will be invited to submit full written, in-depth proposals, including a budget narrative.
- Prior to submitting this proposal, applicants will have an opportunity to meet with Mental Health America to help shape their proposal, including their evaluation outcomes and outputs.
- The written proposal period will occur in early June and submissions are due on July 19, 2024.

## Q&A



specialprojects@mhanational.org

**Questions?** 

### THANK YOU!



**EIZ Grant Instructions** 

https://bit.ly/EIZGrantInstructions



Eligibility
Assessment Tool

https://bit.ly/EIZAssessmentTool



EIZ - NJ Website

http://www.mhanational.org/EIZNJ